
Elevate the user experience with sleek and intuitive design



PALLADIO M TM by **\$\instrum{\in}\inm{\instrum{\instrum{\instrum{\instrum{\instrum{\instrum{\instrum{\instrum{\instrum{\i**

Aesthetic options for every project and price point. Palladiom keypads control lights and blinds in any application.

Architectural aesthetic

SUBTLE ELEGANCE FOR ANY SPACE

Buttons and faceplates are flush to each other and feature consistent material to create a clean, minimalist look.





Clear Glass (CWH)



Black (BL)



Satin Nickel (SN)

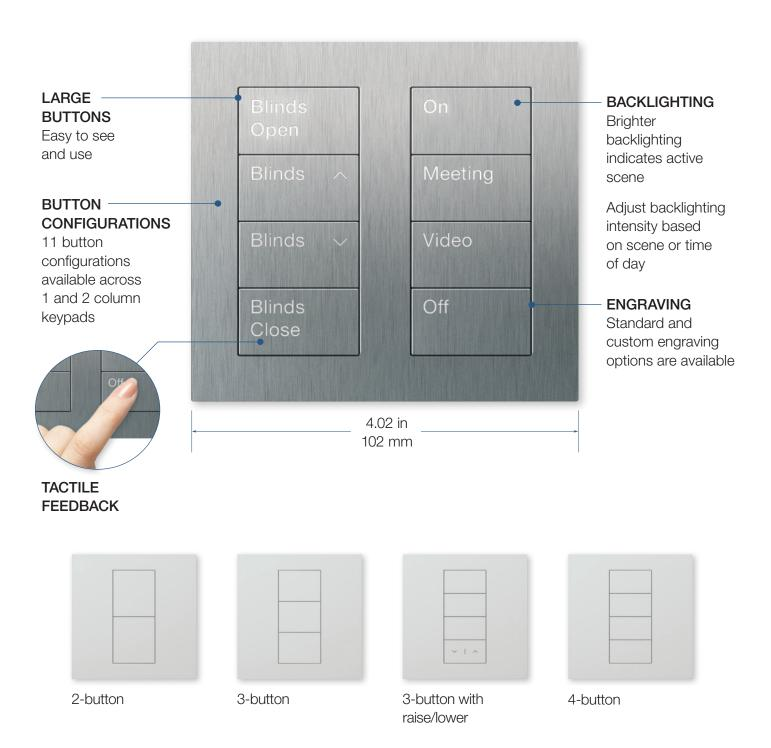


Bright Brass (BB)

Intuitive operation

EASY TO USE


Large, tactile buttons with backlit, engraved text are simple to operate and easy to find in a darkened room.



Versatile enough for any project

HIGH-END RESIDENCES

Bright Brass offers distinct character and style



Shown in Bright Brass (BB)



HIGH-RISE RESIDENCES

Satin Nickel adds sleek, sophisticated elegance



Shown in Satin Nickel (SN)



HOTEL GUESTROOMS

Black with backlit text delivers a stylish look that makes an impact



Shown in Black (BL)



OFFICE SPACES

Taupe offers a cost-effective, tasteful control




Shown in Taupe (TP)



System compatibility

		RESIDENTIAL	COMMERCIAL	HOTEL GUESTROOM
	SYSTEMS	HomeWorks_® QS	• Quantum _®	● myRoom _™ plus
	Lights			
CONTROL	Blinds			
	Plug loads			
	Temperature			
	Do Not Disturb, Make-Up Room corridor plates			
	APPLICATIONS	KitchensLiving roomsBedroomsHome theatres	Conference roomsBallroomsRestaurantsRetail stores	Four- and five-star hotel guestrooms and suites

Colours and finishes



Shown in Satin Nickel (SN)

ARCHITECTURAL MATTE



ARCHITECTURAL METAL



GLASS



Build-a-model

HOW TO BUILD A PALLADIOM_{TM} MODEL NUMBER



System type

QWP = Quantum_®

MWP = myRoom™ plus

HQWT = HomeWorks® QS

Faceplate options

B = Base unit without faceplate

U = U.S. style

S = Square style

Family

Omit = Quantum, myRoom plus P = HomeWorks QS

Button configurations

1-column U.S. or Square style

2 = 2-button

3 = 3-button

4 = 4-button

R = 3-button with raise/lower

2-column Square style

	LEFT COLUMN	RIGHT COLUMN
22 =	2-button	2-button
24 =	2-button	4-button
2R=	2-button	3-button with raise/lower
RR=	3-button with raise/lower	3-button with raise/lower
42 =	4-button	2-button
44 =	4-button	4-button
4R=	4-button	3-button with raise/lower

Backlighting

W = White backlighting

Colour/Finish

WH= White BE = Beige

IV = Ivory

AL = AlmondLA = Light

LA = Light Almond

GR = Gray

TP = Taupe

SI = Sienna

BR = Brown

BL = Black

SB = Satin Brass BB = Bright Brass

BC = Bright Chrome

SC = Satin Chrome

SN = Satin Nickel

BN = Bright Nickel CWH = Clear Glass

Engraving options

Omit = Generic engraving*

E = Predefined custom engraving

L01, L02[†] = Standard lights engraving

S01, S02[†] = Standard blinds engraving

M01, M02[†] = Standard guestroom engraving

- * Ships with engraving credit to allow future customisation
- [†] See specification submittal sheet for full list of standard engraving options

www.lutron.com

World Headquarters 1.610.282.3800 Technical Support Centre 1.800.523.9466 (Available 24/7) Customer Service 1.888.588.7661



